

Engineering . Manpower . Outsourcing

Talent on Demand



Investor Presentation | November 2022







Company Overview



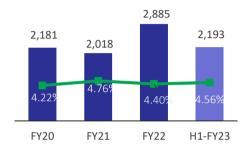
Company Overview





- Incorporated in 1987, Aarvi Encon pioneered the concept of Technical staffing services in India.
- Starting from humble beginnings it is now one of the largest Technical staffing solutions company with more than 6,000 engineers/ technical personnel on payroll and working at the client location.
- Aarvi is India's leading technical staffing company, which specializes in providing expert engineering staffing solutions.
- Services Offered include Deputation of Technical Staffing, Project Management, Construction supervision, Inspection Services, Pre-Commissioning & Commissioning Assistance, Shutdown, Procurement Assistance and O&M Services.
- · Aarvi offers services that are highly effective and affordable, giving significant cost savings to clients.
- The company has deployed over 30,000 personnel since inception and has a current deployed team strength of more than 6,000 professionals.
- It has leveraged its track record in India to successfully expand its operations internationally, providing a wide range of engineering services on various international projects, particularly in the UAE, and United Kingdom.
- The company has an esteemed clientele list including marquee names like, Larsen & Turbo Industries, Cairn, Reliance Industries Limited, Engineering India Limited, Indian Oil, Technip etc.

Operational Revenue (INR Mn) & EBITDA Margins (%)



Manpower Deputation



Board of Directors

aarvi

Mr. Virendra Sanghavi - Managing Director



- More than 45 years experience and excellent track record in design, development, construction and operation of process plants in India and Internationally
- Previously working with various Engineering, Lubricant, Petrochemical, and Pharmaceutical companies such as Merck Sharp & Dohme India Ltd
- Mr. Sanghavi recently was recognized in the list of India's Top 100 Great People Managers by the Great Manager Institute in association with the Forbes India.

Jaydev Sanghavi - Executive Director and CFO



- Chemical Engineering Graduate from Mumbai University and joined Aarvi 26 years ago
- Played a crucial role in developing strategic Business Tie-ups and delivering several large & complex projects successfully
- In 1996 he identified a niche Business Opportunity in the project consulting of HR and thus came about a Manpower (Temp) Supply division which he heads today
- He has been instrumental in growth of the Company. Under his leadership the company has become largest Technical Staffing company in India with offices at major location in India. He is also instrumental in various tie ups/ association in Saudi Arabia, Kuwait, and Malaysia

Padma V Devarajan - Independent Director



- PhD (Tech), is Professor in Pharmacy and former Head, Department of Pharmaceutical Sciences and Technology at the Institute of Chemical Technology (ICT), Mumbai
- She is consultant to the Pharmaceutical and Allied Industry both national and international, and also on the Advisory board of Pharmaceutical Companies.
- She has served as Board Member, Member on the Board of Scientific Advisors, and Chair
 of the Young Scientist Mentor Protégé Sub-committee of the Controlled Release Society
 Inc., USA and Chair- Outstanding Paper Award Committee, Drug Development and
 Translational research.

Devendra Jashwantrai Shrimanker - Independent Director



 Devendra is a chartered accountant and a fellow member of Institute of Chartered Accountants of India. He has more than 28 years of experience in the field of accounting, auditing, taxation and advisory services. He has served as advisors to many PSU's and private Itd companies, HNI's and family managed business groups

Sonal Nitin Doshi - Independent Director



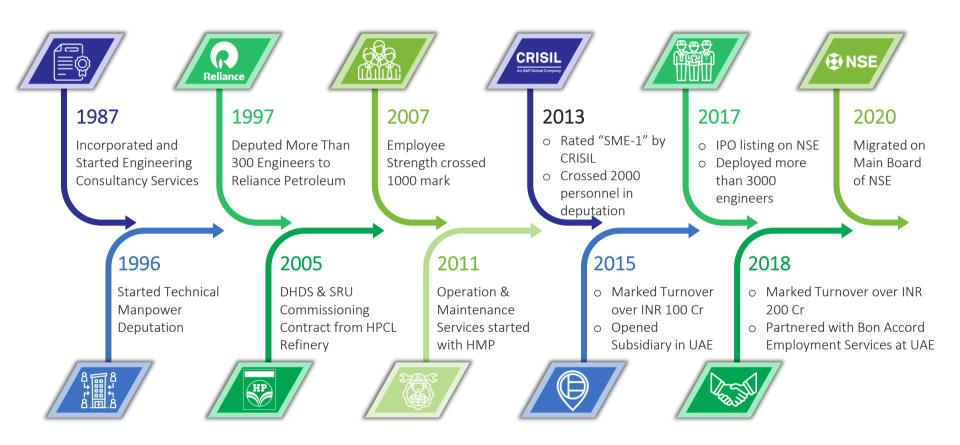
- A solicitor practicing mainly in civil and corporate laws since 1991
- Part of the external committee of Larsen & Toubro Limited, L&T Infotech, Thyssenkrup India Pvt. Ltd and Macleods Pharmaceuticals Ltd to deal with complaints filed under the Sexual Harrassment of Women at Workplace (Prevention, Prohibition and Redressal) Act, 2013

Mr. Sharad Sanghi - Independent Director



- Mr. Sharad Sanghi is the Managing Director and CEO of Netmagic, an organization that he founded in July 1998, and now an NTT Communications Group Company
- He is considered a pioneer in the Indian cloud computing space, and his vision has helped Netmagic become a leader in the Public Cloud services market in India
- He is an industry veteran with over 20 years of extensive experience in developing Internet backbone infrastructure and providing Internet services. He is also Part time Non-official Director on the Board of Bharat Electronics Limited, appointed by the Government of India





Awards & Certifications





NOCIL Award from Indian Institute of Chemical Engineers -1993



CDC National Award for Excellence in Consultancy Services from Consultancy Development Centre - 1997



Yes Bank Star SME Award from Business Today - 2011



Small Business Awards from Franchise India Holdings Limited -2012



HSE Excellence Award in recognition for Safe Contractor from Cairn India Limited - 2013



SME Business Excellence Award 2014 from Times Group, Dun & Broadcasting and Federal Bank -2014



CFBP Jamnalal Bajaj Award for Fair Business Practice for 2015 given by late President Dr. API Abdul Kalam



India Business Excellence Award from Worldwide Business Review - 2017



Crisil SME-1 Rating indicates "Highest Creditworthiness" - 2013



Certificate of Excellence for "25 Fastest Growing BPM Companies in India"





CFBP – Jamnalal Bajaj Award for Fair Business Practices in 2014 - Presented by Shri Dr. APJ Abdul Kalam, Former President of India.



Mr. Sanghavi has received gold medal award from 'All India Achievers & Research Academy' for outstanding Achievements & Excellence in chosen field of activity at Bangalore in the year 2019.



Mr. Virendra D. Sanghavi was recognized in the list of India's Top 100 Great People Managers by the Great Managers Institute in association with the Forbes India in the year 2019.



Aarvi Encon was recognized among the top 10 industrial operation & maintenance service providers 2021 by Industry Outlook













Engineering

City Gas Distribution

Renewable Energy

Metro/Rail

Oil & Gas









Refinery/Petrochemical

Pipeline

LNG / Tank Terminal

Power



































































Geographical Presence









Marquee Clientele – Reliance, Indian Oil, Cairn, TechnipFMC , Larsen& Tourbo, HMEL.

Pan India Presence

Catering to diversified sectors

Providing Fast and Quality Manpower

HSE Policy – Health Safety and Environment Policy

Flexible Hiring Business Model

Asset Light Model

Focus on core competencies

Delivering Significant Cost Savings

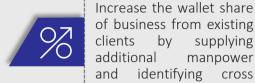
Government Statutory compliant

Future Growth Strategy

manpower

cross







Dedicated international sales team focusing on international deputation of manpower to develop a stronger international presence.



Constant focus on meeting quality standards and compliance.



Digitalisation of various processes have contactless operations management.

selling and up selling

opportunities.



Venture into new industry verticals like Automobile, Marine, Airports. Ports. Defence, Healthcare.



Diversifying expertise and service offering across the engineering value chain.



Provide manpower services to new clients in existing verticals.



Constant efforts on better talent Acquisition to attract and retain talented professionals.



Improving efficiencies by enhancing domain knowledge and achieving operational excellence.



Business Overview



Business Overview

aarvi

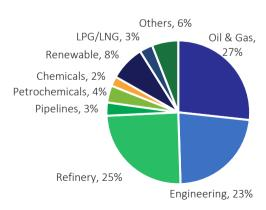
- Aarvi provides engineers /designers/technicians right from conceptualization of the project to Design to Construction to Pre-commissioning & Commissioning to Operations and Maintenance of the plant.
- It can also mobilize large manpower for shutdown assignment of 15 days to a few months.
- Aarvi has a large in-house database i.e. more than 800,000 resume data base and a very strong referral program to attract talent from the industry.
- · Its recruiters are well trained and can identify the candidates meeting the client's project requirements.
- The company targets sectors like oil & gas, power, LNG, PNG, refinery, petrochemical, pipeline, wind power, solar power, offshore, E&P, infrastructure, ports & terminals, telecom, fertilizers, cement, automobile, metro & monorail, railway, metals and minerals, information technology.

Niche Area of Service





H1-FY23 Industry Wise Revenue



Technical Manpower Deputation & Placement









- Aarvi has completed manpower deputation for large requirements of engineers and technicians all over the world.
- Has accomplished trust and strong reputation from esteemed clients to garner long standing repeat business.
- Aarvi has deployed Technical Manpower of about 6,000 plus qualified and experienced engineers in various fields like project management, construction, planning, safety, procurement, inspection, testing and commissioning.

Project & Engineering

- Process
- Civil & Structural
- **Flectrical**
- Instrumentation & Control
- Mechanical (Static & Rotary)
- Material Handling Equipment's
- Piping & Stress
- Project / Site Engineering
- Planning
- QA/QC (CSWIP / AWS)
- Procurement & Expediting
- **Construction Engineers**
- HSE

Start up Pre-Commissioning. Commissioning

- Commissioning Engineer
- Commissioning Supervisor
- DCS / Panel Operator
- Plant & Process Operator

Shutdown / Turnaround

- Managers / Coordinators
- Maintenance Engineers (M/E/I/C)
- Planners
- Safety Engineers / Officers
- Refractory Engineers
- QC / Painting / Coating / **API Inspectors**
- Supervisors
- Operator
- Technicians (M / E / I / C)

¹⁶ Case Study: Manpower Outsourcing





L&T is India largest engineering contracting company. Aarvi was sole supplier of engineers to L&T - ECC for Reliance Refinery Project. The company deputed 140 piping engineers to supervise pipe fabrication and erection work. Aarvi has also been associated for commissioning assistance of various refineries like CPCL, BPCL, IOCL.

Daelim Engineers & Constructors is one of the world's largest engineering, procurement and construction services organizations.

Daelim E & C has given Aarvi Encon contract for supply of contract employees.

GAIL India is largest gas producing and distribution public sector company. Aarvi had deputed process Operators and technicians to operate and maintain LPG recovery plant at Usar and Vaghodia.

Toyo Engineering is large engineering consultancy company.

Aarvi had deputed Engineers to multiple project sites like Toyo, Chamabal Fertilizer, Manglore Refinery, Coromondal Fertilizer, Oswal Chemical & Fertilizer, Oswal Chemical & Fertilizer, GSPC LNG among others.

Engineers were deputed having following background:

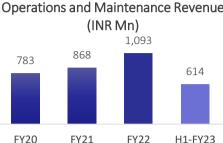
- Piping Design/ Construction Supervision/ Inspection
- DCS/ Panel Operation
- Plant Operation
- Engineers (Mechanical/ Safety)
- Mechanical Construction Supervision and Equipment erection
- Instrumentation Construction Supervision
- **Process Operation**
- Mechanical Maintenance work
- **Electrical Engineers & Technicians**

Operations and Maintenance





- Aarvi Encon is the leading O&M company in India for providing O&M Services & Solutions for Solar Energy, Pipeline & Oil & Gas industry. Presently, 26% of the business comes from O&M activities, which garners a higher margin.
- The company understands the specific requirements and challenges of various industries that it has experience in deploying manpower for and hence has become the preferred partner for O&M services for many of its clients.
- By continuously being updated on the latest technologies being implemented in the Solar Energy, Pipeline & Oil & Gas industry, so that we can successfully identify and hire professionals who have mastered these technologies and have implemented them in their previous projects.
- The Company's clientele in O&M services include esteemed companies like HPCL, GSPC, Cairn, GSPL among others.



Operations and Maintenance

- Managers / Coordinators
- Maintenance Engineers (M/E/I/C)
- Planners
- Safety Engineers / Officers
- Refractory Engineers
- QC / Painting/ Coating/ API Inspectors
- Supervisors
- Operator
- Technicians (M/E/I/C)

¹⁸ Case Study: HPCL Mittal - Crude Tank Terminal





HPCL Mittal Pipelines Limited operates Crude oil Terminal and Cross Country Transportation of oil from Mundra; Gujarat to Bathinda; Punjab for transporting the Crude Oil to HMPL Guru Gobind Singh Refinery of 9 MMTPA.

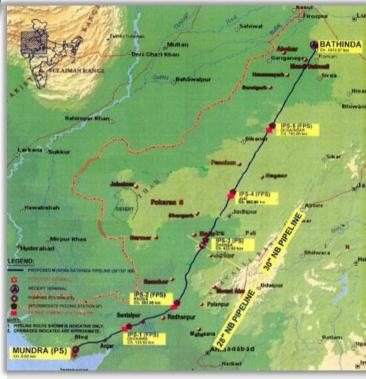
Mundra Terminal Consist of 8,40,000 KL Storage Capacity and Receiving Terminal, Bhatinda has a Storage Capacity of 2,40,000 KL with in between pumping station.

Aarvi has been Operating & Maintaining Terminals & Pumping stations:

- There has been zero spillage of crude oil.
- 100% manpower at site to take care of O & M activities round the clock.
- Supported for localization of maintenance of imported pumps and motors.
- Saved more than USD 40,000.
- More than 98% equipments are up & running.

Major Activities:

- Operation Support of Tank Farm, Pumping Station & Receiving station.
- Station Equipment's & Tank Farm Maintenance.



Locations:

- Mundra Tank farm
- IPS 2
- IPS-3 Dhansa O&M
- IPS 4 Jodhpur
- Receiving Terminal Bhatinda O&M



Industry Overview



²⁰ Staffing Industry





Temporary/Flexi Staffing

- Firms which retain workers & supply temporary workforce to other companies for specific assignments.
- This is the largest segment with a market share of 75% primarily because of pass through salary costs included in the revenue of such firms.
- The staffing industry in India has grown to an extraordinary level, especially in the area of a third-party payroll service provider. Over the past five years, the industry has grown at a rate of 20-25% per year, and it is not showing any signs of slowing down as yet. The staffing industry in India essentially provides a platform for recognized employment, work choice, reasonable compensation, annual benefits, and health benefits for the temporary workforce.
- Temporary or contract-based work is on the rise as many of the top talents are taking up freelancing or on contract jobs, in this process, staffing firms will play a pivotal role in easing the relationship between freelancers & their clients.
- According to a report from the Indian Staffing Federation, the industry bounced back with a robust net headcount growth of 9.2%, and 1.53 Mn jobs will be through Flexi Staffing in next 3 years, Andhra Pradesh, Telangana, Haryana, Gujarat and Madhya Pradesh are high growth potential states for Flexi.

Customer

Customers signs agreement with flexi staffing companies where the later supplies flexi workforce.

Flexi Staffing Companies

· Staffing companies hire workers and send them as flexi workforce to meet client requirements. Staffing companies take care of the salaries and benefits of these workers.

Benefits to Customers

- Flexibility in Workforce Plan
- Focus on Core Business
- Compliance Efficiency
- **Budget Efficiency**
- Hiring Niche Skillset
- Ad hoc availability

Benefits to Flexi Workers

- Appointment Letter
- Standardized Pav
- Digital Payment
- Statutory Benefits
- Insurance and Medical Benefits
- **Experience Gain**
- Skill Improvement

Benefits to Government

- Less Unemployment
- Revenue from GST
- Increased Formal Employment
- Improved Compliance
- Skill Improvement

²¹ Engineering Industry





- India's engineering sector has witnessed a remarkable growth over the last few years driven by increased investment in infrastructure and industrial production. India, on its quest to become a global superpower, has made significant stride towards developing its engineering sector. The Government has appointed Engineering Export Promotion Council (EEPC) as the apex body in charge of promotion of engineering goods, products, and services from India.
- The turnover of capital goods industry in India is expected to grow to INR 8.05 lakh crore (USD 115.17 Bn) by 2025.

Investments

The engineering sector in India attracts immense interest from foreign players as it enjoys a comparative advantage in terms of manufacturing cost, technology, and innovation. The above, coupled with favorable regulatory policies and growth in the manufacturing sector, has enabled several foreign players to invest in India.

India's engineering R&D market will increase from USD 36 Bn in FY19 to USD 63 Bn by FY25. India needs INR 235 Tn (USD 3.36 Tn) worth of investments in infrastructure by 2029.

Government Initiatives

- The Indian engineering sector is of strategic importance to the economy owing to its intense integration with other industry segments. The sector has been de-licensed and enjoys 100% FDI. With the aim to boost the manufacturing sector, the Government has relaxed the excise duties on factory gate tax, capital goods, consumer durables and vehicles.
- Government has planned an investment of INR 100 lakh Crore (USD 1.43 trillion) in infrastructure sector over the next five years.

Road Ahead

- Turnover of capital goods industry is expected to increase to USD 115.17 Bn by 2025F. India's engineering R&D market will increase from USD 28 Bn in FY18 to USD 42 Bn by FY22.
- India needs INR 235 Tn (USD 3.36 Tn) of investment in infrastructure in the next decade.
- The export of engineering goods is expected to reach USD 200 Bn by 2030.

Engineering Services to Drive the Growth





- Investments in India's oil and gas sector is likely to touch INR 2.5-3 trillion (USD 37.5-45 Billion) over the next few years, which will help raise the share of gas in the country's primary energy mix to 15% by 2030, as per British multinational oil and gas company BP Group.
- Indian Oil Corporation (IOC) Indian Oil Corporation (IOC) plans to invest around INR 40,000 Crore (USD 5.9 Billion), ONGC to invest INR 78,000 Crore and ESSAR projects.



- The engineering sector in India attracts immense interest from foreign players as it enjoys a comparative advantage in terms of manufacturing costs, technology and innovation.
- The engineering sector is a growing market. The export of engineering goods is expected to reach USD 200 Billion by 2030.



- India needs INR 31 trillion (USD 454.83 Billion) to be spent on infrastructure development over the next five years, with 70% of funds needed for power, roads and urban infrastructure segments.
- Government targets INR 25 Trillion (USD 376.53 Billion) Investment in infrastructure over a period of three years, which will include INR 8 trillion (USD 120.49 Billion) for developing 27 industrial clusters.



• India's manufacturing sector has the potential to touch USD 1 trillion by 2025. There is potential for the sector to account for 25-30% of the country's GDP and create up to 90 Million domestic jobs by 2025. Business conditions in the Indian manufacturing sector continue to remain positive.



Financial Overview



²⁴ Consolidated Income Statement



Particulars (INR Mn)	FY20	FY21	FY22	H1-FY23
Operational Income	2,181	2,018	2,885	2,193
Total Expenses	2,089	1,922	2,758	2,093
EBITDA	92	96	127	100
EBITDA Margins (%)	4.22%	4.76%	4.40%	4.56%
Other Income	6	23	12	7
Depreciation	12	10	10	5
Finance Cost	16	6	7	8
Exceptional Items	-	-	-	9
PBT	70	103	122	85
Tax	(2)	(2)	1	1
Profit After tax	72	105	121	84
PAT Margins (%)	3.30%	5.20%	4.19%	3.83%
Other Comprehensive Income	7	(3)	5	9
Total Comprehensive Income	79	102	126	93
Diluted EPS (INR)	4.86	7.08	8.16	5.69

²⁵ Consolidated Balance Sheet



Particulars (INR Mn)	FY21	FY22	H1-FY23	Particulars (INR Mn)	FY21	FY22	H1-FY23
EQUITIES & LIABILITIES				ASSETS			
	051	047	1 010	Non-Current Assets	361	447	475
Shareholder Funds	851	947	1,018	(A) Property, Plant and Equipment	100	98	100
(A) Share Capital	148	148	148	(B) Goodwill on Consolidation	2	2	2
(B) Other Equity	703	799	870	(C) Other Intangible Assets	-	1	4
Non-Current Liabilities	16	19	20	(D) Intangible Asset Under Development	2	-	-
(A) Financial Liabilities				(E) Financial Assets			
i. Others	13	16	16	i. Loans and Advances	18	24	25
(B) Deferred Tax Liabilities	3	3	4	ii. Others	163	183	169
				(F) Deferred Tax Asset	2	2	2
Current Liabilities	335	524	592	(G) Other Non-Current Assets	74	137	173
(A) Financial Liabilities				Current Assets	841	1,043	1,155
i. Borrowings	35	65	143	(A) Financial Assets			
ii. Trade Payables	54	102	108	i. Investments	3	3	4
				ii. Trade Receivable	534	810	752
iii. Others	172	245	269	iii. Cash and Cash Equivalents	164	51	54
(B) Other Current Liabilities	74	112	72	iv. Other Bank Balances	41	22	22
(C) Provisions	0	0	0	v. Loans and Advances	3	4	5
	GRAND TOTAL - EQUITIES & 1 202 1 490		vi. Others	78	135	299	
GRAND TOTAL - EQUITIES & LIABILITIES		1,490	1,630	(B) Other Current Assets	17	18	19
				GRAND TOTAL- ASSETS	1,202	1,490	1,630

²⁶ Key Metrics







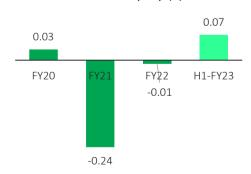
Margin (%) 127 96 92

EBITDA (INR Mn) and EBITDA

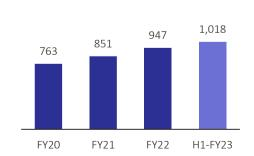


PAT (INR Mn) and PAT Margin (%) 121 105 84 72 5.20% 4.19% 3.83% FY20 FY21 FY22 H1-FY23

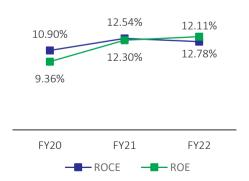
Debt to Equity (x)



Net worth (INR Mn)

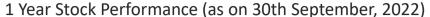


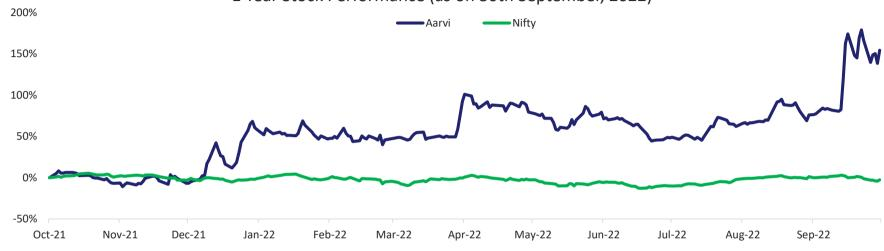
ROE and ROCE (%)



²⁷ Capital Market Data

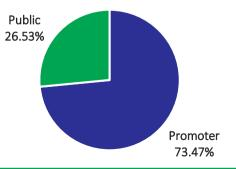






Price Data (30 th September, 2022)	
Face Value	10.00
Market Price	153.30
52 Week H/L	178.70/51.95
Market Cap(Mn)	2,266.39
Equity Share Outstanding (Mn)	14.78
1 Year Avg Trading Volume ('000)	43.05

Shareholding Pattern as on 30th September, 2022







Aarvi Encon Limited

No representation or warranty, express or implied, is made as to, and no reliance should be placed on, the fairness, accuracy, completeness or correctness of the information or opinions contained in this presentation. Such information and opinions are in all events not current after the date of this presentation. Certain statements made in this presentation may not be based on historical information or facts and may be "forward looking statements" based on the currently held beliefs and assumptions of the management of Aarvi Encon Limited, which are expressed in good faith and in their opinion reasonable, including those relating to the Company's general business plans and strategy, its future financial condition and growth prospects and future developments in its industry and its competitive and regulatory environment.

Forward-looking statements involve known and unknown risks, uncertainties and other factors, which may cause the actual results, financial condition, performance or achievements of the Company or industry results to differ materially from the results, financial condition, performance or achievements expressed or implied by such forward-looking statements, including future changes or developments in the Company's business, its competitive environment and political, economic, legal and social conditions. Further, past performance is not necessarily indicative of future results. Given these risks, uncertainties and other factors, viewers of this presentation are cautioned not to place undue reliance on these forward-looking statements. The Company disclaims any obligation to update these forward-looking statements to reflect future events or developments. This presentation is for general information purposes only, without regard to any specific objectives, financial situations or informational needs of any particular person. This presentation does not constitute an offer or invitation to purchase or subscribe for any securities in any jurisdiction, including the United States. No part of it should form the basis of or be relied upon in connection with any investment decision or any contract or commitment to purchase or subscribe for any securities. None of our securities may be offered or sold in the United States, without registration under the U.S. Securities Act of 1933, as amended, or pursuant to an exemption from registration there from.

This presentation is confidential and may not be copied or disseminated, in whole or in part, and in any manner.

Valorem Advisors Disclaimer:

Valorem Advisors is an Independent Investor Relations Management Service company. This Presentation has been prepared by Valorem Advisors based on information and data which the Company considers reliable, but Valorem Advisors and the Company makes no representation or warranty, express or implied, whatsoever, and no reliance shall be placed on, the truth, accuracy, completeness, fairness and reasonableness of the contents of this Presentation. This Presentation may not be all inclusive and may not contain all of the information that you may consider material. Any liability in respect of the contents of, or any omission from, this Presentation is expressly excluded.

Valorem Advisors also hereby certifies that the directors or employees of Valorem Advisors do not own any stock in personal or company capacity of the Company under review.

For further details, please feel free to contact our Investor Relations Representatives:



Mr. Anuj Sonpal Valorem Advisors

Tel: +91-22-4903 9500

Email: aarvi@valoremadvisors.com



