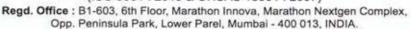
E-mail: info@aarviencon.com Website: www.aarviencon.com



Aarvi Encon Limited

Formerly known as Aarvi Encon Private Limited

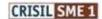
CIN: L29290MH1987PLC045499 (ISO 9001: 2015 & OHSAS 18001: 2007)





Tel.: 91-22-4049 9999

Fax: 91-22-4049 9998



Date: February 11, 2021

AEL/NSE/2020-21/50

To,

National Stock Exchange of India Limited

Exchange Plaza, C-1, Block G, Bandra Kurla Complex, Bandra (E), Mumbai – 400 051.

Kind Attention: Head – Listing

Symbol: AARVI

Sub: - Unaudited Standalone and Consolidated Financial Results of the Company for the quarter ended on December 31, 2020 along with the Limited Review Reports issued by the statutory auditors of the Company.

Dear Sir/Madam,

Pursuant to Regulation 30 and 33 read with Para-A of Part A of Schedule III of the SEBI (Listing Obligation and Disclosure Requirements) Regulations, 2015, This is to inform you that the meeting of the Board of Directors of the Company held on Thursday, February 11, 2021 commenced at 11.00 A.M. and concluded at 4.15 P.M. via video conference mode at Mumbai considered and approved the Unaudited Standalone and Consolidated Financial Results of the Company for the quarter and nine months ended on December 31, 2020 along with the Limited Review Reports issued by the statutory auditors of the Company.

We hereby enclosed the copy of the said Unaudited Standalone and Consolidated Financial Results for the quarter ended on December 31, 2020 along with the Limited Review Report issued by the Statutory Auditors of the Company thereon.

This is for your information and record.

Thanking You,

Yours Faithfully, For Aarvi Encon Limited

Jay Harish Digitally signed by Jay Harish Shah

Shah

Date: 2021.02.11
16:32:12 +05'30'

Jay H. Shah Company Secretary and Compliance Officer Membership No.: A45556





CHARTERED ACCOUNTANTS

512-514, JOLLY BHAVAN NO. 1, 10, NEW MARINE LINES, MUMBAI - 400 020.

TeleFax: 2209 2406 • 2209 2385

6749 2997 E-mail : ahs@ahsco.in

Independent Auditor's Limited Review Report on the Quarterly and Year to Date Consolidated Financial Results of the Company Pursuant to the Regulation 33 of the SEBI (Listing Obligations and Disclosure Requirements) Regulations, 2015, as amended.

Review Report to
The Board of Directors
Aarvi Encon Limited,
B1-603, Marathon Innova,
Marathon Nextgen Complex,
G. K. Marg, Lower Parel,
Mumbai – 400013,
India.

Re: Limited Review Report of the unaudited Consolidated Financial Results for the quarter ended 31st December, 2020 and year to date from 1st April, 2020 to 31st December, 2020.

- 1. We have reviewed the accompanying Statement of Consolidated Unaudited Financial Results of Aarvi Encon Limited ("the Parent") and its subsidiaries, as given in the Annexure to this report (the Company and its subsidiaries together referred to as "the Group") and its share of the net profit after tax and total comprehensive income / loss of its subsidiaries for the quarter ended on 31st December, 2020 and year to date from 01 April 2020 to 31 December 2020 ("the Statement"), attached herewith, being submitted by the Parent pursuant to the requirement of Regulation 33 of the SEBI (Listing Obligations and Disclosure Requirements) Regulations, 2015, as amended (the "Listing Regulations").
- 2. This Statement, which is the responsibility of the Parent's Management and approved by the Parent's Board of Directors, has been compiled from the related interim financial results / interim consolidated financial information which has been prepared in accordance with the recognition and measurement principles laid down in the Indian Accounting Standard 34 "Interim Financial Reporting" (Ind AS 34), prescribed under Section 133 of the Companies Act, 2013, and other accounting principles generally accepted in India. Our responsibility is to express a conclusion on the Statements based on our review.
- 3. We conducted our review of the Statement in accordance with the Standard on Review Engagements (SRE) 2410, "Review of Interim Financial Information Performed by the Independent Auditor of the Entity", issued by the Institute of Chartered Accountants of India (ICAI). This Standard requires that we plan and perform the review to obtain moderate assurance as to whether the Statement is free of material misstatement. A review is limited primarily to inquiries of company personnel and analytical procedure applied to financial data and thus provides less assurance than an audit. We have not performed an audit and, accordingly, we do not express an audit opinion.

M.No.100/31224

We also performed procedures in accordance with the circular issued by the SEBI under Regulation 33(8) of the SEBI (Listing Obligations and Disclosure Requirements) Regulations, 2015, as amended, to the extent applicable.

- 4. The Statement includes the results of the entities as mentioned in the Annexure.
- 5. Based on our review conducted and procedures performed as stated in paragraph 3 above and based on the consideration of the review reports of the other auditors referred to in paragraph 6 below, nothing has come to our attention that causes us to believe that the accompanying Consolidated Statement, prepared in accordance with the recognition and measurement principles generally accepted in India, has not disclosed the information required to be disclosed in terms of Regulation 33 of the SEBI (Listing Obligations and Disclosures Requirements) Regulations, 2015, as amended, including the manner in which it is to be disclosed, or that it contains any material misstatement.
- 6. We have not conducted review of 1 subsidiary included in the unaudited consolidated financial results, whose audited interim financial information reflect revenues of Rs.153.72 lakhs for the quarter and Rs.1,034.44 lakhs for the nine months ended, Net profit after tax of Rs.27.82 lakhs for the quarter and Rs.144.58 for the nine months ended and comprehensive income of Rs.20.81 lakhs for the quarter and Rs.108.90 for the nine months ended as considered in the Consolidated Financial Statement. These interim financial statements have been audited by other auditors whose reports have been approved and furnished to us by the Management and our conclusion on the Statement, in so far as it relates to the amounts and disclosures included in respect of these subsidiaries, is solely based on the reports of the other auditors and the procedures performed by us as stated in paragraph 3 above.

M.No.100/31224

FRN:100577W

Our conclusion on the Statement is not modified in respect of this matter.

Place: Mumbai.

Date: 11th February, 2021.

For Arvind H. Shah & Co.
Chartered Accountants
Firm Registration No.: 100577W

ARVIND HAKAMCHA ND SHAH

Digitally signed by ARIVIND HAKAMCHAND SHAH DOSIAL COMMON SHAH Serial MANUMENT OF THE SHAH SERIAL SHAH S

CA. Arvind H. Shah (Proprietor)

Membership No.: 031224. UDIN: 21031224AAAACT4987.

Annexure to Independent Auditors' Limited Review Report on Review of Interim Consolidated Financial Results.

A. Parent Company;

Sr. No.	Name of the Parent Company	
1.	Aarvi Encon Limited	

B. Subsidiaries;

Sr. No.	Name of the Subsidiary
1.	Aarvi Engineering and Consultants Private Limited
2.	Aarvi Encon (FZE)
3.	Aarvi Encon Resources Limited



CIN: L29290MH1987PLC045499

Statement of unaudited Consolidated Assets and Liabilities as on Dec 31,2020 (All amounts are Rupees in lakhs unless otherwise stated)

ASSETS Common	Particulars	As at December 31, 2020 (Unaudited)	As at March 31, 2020 (Audited)
	ASSETS	(Onducted)	(Madrea)
Commonstation 20.12	(1) Non-current assets		
C Right of Use Asset	(a) Property, Plant and Equipment	1,010.07	1,055.10
(d) Other Intangible Assets 2.72 3.85 (e) Intangible Asset Under Development 13.60 11.50 (f) Financial Assets (i) I Coans and Advances 224.81 231.26 (ii) Others 1,239.87 913.43 (ii) Others 1,239.87 913.43 (ii) Other non current assets 1,183.30 2,405.61 3,710.89 4,717.37 (ii) Other non current assets 1,183.30 2,405.61 3,710.89 4,717.37 (iii) Investments 34.21 31.63 (iii) Trade Receivable 3,448.38 5,802.75 (iii) Cash and cash equivalents 1,106.03 491.76 (iv) Other Bank Balances 38.21 155.90 (iv) Other Bank Balances 30.23 27.59 (iv) Others and Advances 30.23 27.59 (iv) Other seases 1,106.24 460.38 (iv) Other Current assets 1,106.24 460.38 (iv) Other Equity Share capital 1,478.40 1,478.40 (iv) Other Equity Equity Share capital 1,478.40 (iv) Other Equity Equity Share capital 1,478.40 (iv) Other Equity Equity Share capital 1,478.40 (iv) Other Equity Equity Share capi	(b) Goodwill on Consolidation	20.12	20.12
(c) Intangible Asset Under Development 13.60 11.50 (f) Financial Assets 224.81 231.26 (ii) Others 1,239.87 913.43 (g) Deferred Tax Asset, Net 16.39 16.18 (ii) Other no current assets 1,183.30 2,405.61 3,710.89 4,717.37 (7)	(c) Right of Use Asset	-	60.31
(i) Loans and Advances	(d) Other Intangible Assets	2.72	3.85
(i) Loans and Advances	(e) Intangible Asset Under Development	13.60	11.50
	(f) Financial Assets		
	(i) Loans and Advances	224.81	231.26
Note 1,183.30 2,405.61 3,710.89 4,717.37 3,710.89 4,717.37 3,710.89 3,	• •	1,239.87	913.43
	(g) Deferred Tax Asset, Net	16.39	16.18
(a) Inventories (b) Financial Assets (i) Investments (i) Investments (ii) Trade Receivable (iii) Trade Receivable (iii) Cash and cash equivalents (iv) Other Bank Balances (iv) Other Bank Balances (iv) Other Bank Balances (iv) Others (iv) (iv) Others (iv) Oth	(h) Other non current assets		
(b) Financial Assets (i) Investments 34.21 31.63 (ii) Trade Receivable 3,448.38 5,802.75 (iii) Cash and cash equivalents 1,106.03 491.76 (iv) Other Bank Balances 738.91 155.90 (v) Uohans and Advances 30.23 27.59 (vi) Others 1,606.24 460.38 (c) Other current assets 151.99 113.67 Total Assets 151.99 7,083.69 Total Assets 11,801.06 EQUITY & LIABILITIES Equity (a) Equity Share capital 1,478.40 1,478.40 (b) Other Equity 6,712.52 6,154.02 Equity attributable to owners of Holding Company 8,190.92 7,632.42 Liabilities Non-current liabilities (a) Financial Liabilities (i) Borrowings 0.00 8.38 (ii) Lease Liability - 4.623 (iii) Others (ii) Derrowings 0.00 8.38 (ii) Lease Liability - 4.623 (iii) Others 102.51 102.51 (b) Provisions - 2.47 (c) Deferred Tax Liabilities (Net) 40.76 30.38 (d) Other Non-current liabilities (a) Financial Liabilities (b) Provisions - 2.47 (c) Deferred Tax Liabilities (Net) 40.76 30.38 (d) Other Non-current liabilities (i) Borrowings 118.33 874.10 (d) Other Non-current liabilities (i) Borrowings 118.33 874.10 (ii) Lease Liability - 2.157 (iii) Trade payables 514.38 949.36 (iv) Others 1,481.69 1,404.66 (b) Other current liabilities (Net) 1,481.69 1,404.66 (c) Other current liabilities (Net) 10.50 10.82 (c) Liabilities for current liabilities (Net) 10.50 10.82 (d) Other payables 10.50 10.50 10.82 (e) Liabilities for current liabilities (Net) 1,481.69 1,404.66 (e) Other current liabilities (Net) 1,481.69 1,404.66 (f) Other current liabilities (Net) 1,481.69 1,404.66 (g) Provisions 10.50 10.50 10.82 (g) Liabilities for current liabilities (Net) 1,481.69 1,404.66 (g) Provisions 10.50 10.50 10.82 (g) Liabilities for current liabilities (Net) 1,492.68 (g) Liabilities for current liabilities (Net) 1,492.68 (g) Liabilities for current liabilities (Net) 1,493.68 (g) Liabilities for current liabilities (Net) 1,492.68 (g) Liabilities for cu	(2) Current Assets	3,710.03	4,717.37
(i) Investments 34.21 31.63 (ii) Trade Receivable 3,448.38 5,802.75 (iii) Cash and cash equivalents 1,106.03 491.76 (iv) Other Bank Balances 738.91 155.90 (v) Loans and Advances 30.23 27.59 (v) Other current assets 151.99 113.67 7,115.99 7,083.69 Total Assets 10,826.88 11,801.06 Equity (a) Equity Share capital 1,478.40 1,478.40 (b) Other Equity 6,712.52 6,154.02 Equity attributable to owners of Holding Company 8,190.92 7,632.42 Liabilities (a) Financial Liabilities (i) Borrowings 0.00 8.38 (i) Borrowings 0.00 8.38 (ii) Others 102.51 102.51 (b) Provisions 0.0 2.47 (c) Deferred Tax Liabilities (Net) 40.76 30.38 (d) Other Non-current liabilities 143.27 189.97 Current liab	(a) Inventories		-
	(b) Financial Assets		
(ii) Cash and cash equivalents	(i) Investments	34.21	31.63
(iv) Other Bank Balances	(ii) Trade Receivable	3,448.38	5,802.75
V Loans and Advances	(iii) Cash and cash equivalents	1,106.03	491.76
(vi) Others	(iv) Other Bank Balances	738.91	155.90
151.99 133.67 7,115.99 7,083.69 7,083.69 7,115.99 7,083.69 7,115.99 7,083.69 7,115.99 7,083.69 7,	(v) Loans and Advances	30.23	27.59
Total Assets 10,826.88 11,801.06	(vi) Others	1,606.24	460.38
Total Assets 10,826.88 11,801.06	(c) Other current assets	151.99	113.67
EQUITY & LIABILITIES		7,115.99	7,083.69
Equity (a) Equity Share capital (b) Other Equity 1,478.40 1,478.40 1,478.40 1,478.40 1,478.40 1,478.40 6,712.52 6,154.02 Equity attributable to owners of Holding Company 8,190.92 7,632.42 7,632.42 Total Company 7,632.42 7,632.42 Total Company 7,632.42 7,632.42 Total Company 7,632.42 Total Company 7,632.42 Total Company 7,632.42 Total Company 8,190.92 7,632.42 Total Company 8,190.92 7,632.42 Total Company 8,180.92 7,632.42 Total Company 8,180.92 7,632.42 Total Company 8,180.92 1,02.51	Total Assets	10,826.88	11,801.06
(a) Equity Share capital 1,478.40 1,478.40 (b) Other Equity 6,712.52 6,154.02 Equity attributable to owners of Holding Company 8,190.92 7,632.42 Liabilities Non-current liabilities (a) Financial Liabilities (i) Borrowings 0.00 8.38 (ii) Lease Liability - 46.23 (iii) Others 102.51 102.51 (b) Provisions - 2.47 (c) Deferred Tax Liabilities (Net) 40.76 30.38 (d) Other Non-current liabilities - - Current liabilities (a) Financial Liabilities 118.33 874.10 (ii) Lease Liability - 21.57 (iii) Trade payables 514.38 949.36 (iv) Others 1,481.69 1,404.66 (b) Other current liabilities 367.78 718.17 (b) Provisions 10.50 10.82 (c) Liabilities for current tax (net) - -	EQUITY & LIABILITIES		
C Other Equity 6,712.52 6,154.02	• •	1 470 40	1 470 40
Equity attributable to owners of Holding Company 8,190.92 7,632.42 Liabilities Non-current liabilities (a) Financial Liabilities 0.00 8.38 (ii) Borrowings 0.00 8.38 (ii) Lease Liability - 46.23 (iii) Others 102.51 102.51 (b) Provisions - 2.47 (c) Deferred Tax Liabilities (Net) 40.76 30.38 (d) Other Non-current liabilities - - (a) Financial Liabilities - - (i) Borrowings 118.33 874.10 (ii) Lease Liability - 21.57 (iii) Trade payables 514.38 949.36 (iv) Others 1,481.69 1,404.66 (b) Other current liabilities 367.78 718.17 (b) Provisions 10.50 10.82 (c) Liabilities for current tax (net) - - 2,492.68 3,978.68			•
Non-current liabilities Section 1 Section 2 Section 3 Se			
Non-current liabilities		0,130.32	7,032.42
(a) Financial Liabilities (i) Borrowings 0.00 8.38 (ii) Lease Liabilty - 46.23 (iii) Others 102.51 102.51 (b) Provisions - 2.47 (c) Deferred Tax Liabilities (Net) 40.76 30.38 (d) Other Non-current liabilities - - (a) Financial Liabilities 30.30 118.37 189.97 Current liabilities (i) Borrowings 118.33 874.10 (ii) Lease Liability - 21.57 (iii) Trade payables 514.38 949.36 (iv) Others 1,481.69 1,404.66 (b) Other current liabilities 367.78 718.17 (b) Provisions 10.50 10.82 (c) Liabilities for current tax (net) - - 2,492.68 3,978.68	Liabilities		
(i) Borrowings 0.00 8.38 (ii) Lease Liabilty - 46.23 (iii) Others 102.51 102.51 (b) Provisions - 2.47 (c) Deferred Tax Liabilities (Net) 40.76 30.38 (d) Other Non-current liabilities - - Current liabilities (a) Financial Liabilities (i) Borrowings 118.33 874.10 (ii) Lease Liability - 21.57 (iii) Trade payables 514.38 949.36 (iv) Others 1,481.69 1,404.66 (b) Other current liabilities 367.78 718.17 (b) Provisions 10.50 10.82 (c) Liabilities for current tax (net) - - 2,492.68 3,978.68	Non-current liabilities		
(ii) Lease Liability - 46.23 (iii) Others 102.51 102.51 (b) Provisions - 2.47 (c) Deferred Tax Liabilities (Net) 40.76 30.38 (d) Other Non-current liabilities - - Current liabilities (a) Financial Liabilities 118.33 874.10 (i) Borrowings 118.33 874.10 (ii) Lease Liability - 21.57 (iii) Trade payables 514.38 949.36 (iv) Others 1,481.69 1,404.66 (b) Other current liabilities 367.78 718.17 (b) Provisions 10.50 10.82 (c) Liabilities for current tax (net) - - 2,492.68 3,978.68	(a) Financial Liabilities		
(iii) Others 102.51 102.51 (b) Provisions - 2.47 (c) Deferred Tax Liabilities (Net) 40.76 30.38 (d) Other Non-current liabilities - - Current liabilities (a) Financial Liabilities (i) Borrowings 118.33 874.10 (ii) Lease Liability - 21.57 (iii) Trade payables 514.38 949.36 (iv) Others 1,481.69 1,404.66 (b) Other current liabilities 367.78 718.17 (b) Provisions 10.50 10.82 (c) Liabilities for current tax (net) - - 2,492.68 3,978.68	(i) Borrowings	0.00	8.38
(b) Provisions - 2.47 (c) Deferred Tax Liabilities (Net) 40.76 30.38 (d) Other Non-current liabilities - - Current liabilities (a) Financial Liabilities 874.10 (ii) Borrowings 118.33 874.10 (iii) Lease Liability - 21.57 (iiii) Trade payables 514.38 949.36 (iv) Others 1,481.69 1,404.66 (b) Other current liabilities 367.78 718.17 (b) Provisions 10.50 10.82 (c) Liabilities for current tax (net) - - 2,492.68 3,978.68	(ii) Lease Liabilty	-	46.23
(c) Deferred Tax Liabilities (Net) 40.76 30.38 (d) Other Non-current liabilities - - Taylor Current liabilities (a) Financial Liabilities 874.10 (i) Borrowings 118.33 874.10 (ii) Lease Liability - 21.57 (iii) Trade payables 514.38 949.36 (iv) Others 1,481.69 1,404.66 (b) Other current liabilities 367.78 718.17 (b) Provisions 10.50 10.82 (c) Liabilities for current tax (net) - - 2,492.68 3,978.68	(iii) Others	102.51	102.51
(d) Other Non-current liabilities - - - - - - 189.97 Current liabilities (a) Financial Liabilities (i) Borrowings 118.33 874.10 (ii) Lease Liability - 21.57 (iii) Trade payables 514.38 949.36 (iv) Others 1,481.69 1,404.66 (b) Other current liabilities 367.78 718.17 (b) Provisions 10.50 10.82 (c) Liabilities for current tax (net) - - 2,492.68 3,978.68		-	2.47
143.27 189.97 Current liabilities (a) Financial Liabilities 118.33 874.10 (ii) Lease Liability - 21.57 (iii) Trade payables 514.38 949.36 (iv) Others 1,404.69 1,404.66 (b) Other current liabilities 367.78 718.17 (b) Provisions 10.50 10.82 (c) Liabilities for current tax (net) - 2,492.68 3,978.68	• • • • • • • • • • • • • • • • • • • •	40.76	30.38
Current liabilities (a) Financial Liabilities (i) Borrowings 118.33 874.10 (ii) Lease Liability - 21.57 (iii) Trade payables 514.38 949.36 (iv) Others 1,481.69 1,404.66 (b) Other current liabilities 367.78 718.17 (b) Provisions 10.50 10.82 (c) Liabilities for current tax (net) - - 2,492.68 3,978.68	(d) Other Non-current liabilities	143.27	189.97
(i) Borrowings 118.33 874.10 (ii) Lease Liability - 21.57 (iii) Trade payables 514.38 949.36 (iv) Others 1,481.69 1,404.66 (b) Other current liabilities 367.78 718.17 (b) Provisions 10.50 10.82 (c) Liabilities for current tax (net) - - 2,492.68 3,978.68	Current liabilities		
(ii) Lease Liability - 21.57 (iii) Trade payables 514.38 949.36 (iv) Others 1,481.69 1,404.66 (b) Other current liabilities 367.78 718.17 (b) Provisions 10.50 10.82 (c) Liabilities for current tax (net) - - 2,492.68 3,978.68	(a) Financial Liabilities		
(iii) Trade payables 514.38 949.36 (iv) Others 1,481.69 1,404.66 (b) Other current liabilities 367.78 718.17 (b) Provisions 10.50 10.82 (c) Liabilities for current tax (net) - - 2,492.68 3,978.68	(i) Borrowings	118.33	874.10
(iv) Others 1,481.69 1,404.66 (b) Other current liabilities 367.78 718.17 (b) Provisions 10.50 10.82 (c) Liabilities for current tax (net) - - 2,492.68 3,978.68	(ii) Lease Liability	-	21.57
(b) Other current liabilities 367.78 718.17 (b) Provisions 10.50 10.82 (c) Liabilities for current tax (net) - - 2,492.68 3,978.68	(iii) Trade payables	514.38	949.36
(b) Provisions 10.50 10.82 (c) Liabilities for current tax (net) 2,492.68 3,978.68	(iv) Others	1,481.69	1,404.66
(c) Liabilities for current tax (net)	(b) Other current liabilities	367.78	718.17
2,492.68 3,978.68	(b) Provisions	10.50	10.82
	(c) Liabilities for current tax (net)	_	<u>-</u>
Total Equity and Liabilities 10,826.88 11,801.06		2,492.68	3,978.68
	Total Equity and Liabilities	10,826.88	11,801.06

For and on behalf of the Board of Directors

VIRENDRA
DALPATRAM
SANGHAVI
SANGHAVI
-05'30'

Digitally signed by
WiRENDRA DALPATRAM
SANGHAVI
-05'30'

Digitally signed by
WiRENDRA DALPATRAM
SANGHAVI
-05'30'

JAYDEV
VIRENDRA
SANGHAVI
SANGHAVI
13:20:09 +05'30'

Mr Virendra D. Sanghavi Managing Director Place : Mumbai Date: 11th February 2021

DIN: 00759176

Mr Jaydev V. Sanghavi Executive Director & CFO DIN: 00759042

CIN: L29290MH1987PLC045499

Statement of unaudited Consolidated Results for the Quarter and nine months ended Dec 31,2020 (All amounts are Rupees in lakhs unless otherwise stated)

	Particulars	Quarter Ended Dec 20 (Unaudited)	Quarter Ended Sep 20 (Unaudited)	Quarter Ended Dec 19 (Unaudited)	Nine Months ended Dec 20 (Unaudited)	Nine Months ended Dec 19 (Unaudited)	Year ended March 31, 2020 Audited
ı	Revenue from Operations (Gross):	4,979.28	4,657.88	5,078.56	14,479.85	14,938.84	21,805.04
П	Other Income:	98.89	11.29	17.20	170.23	48.03	59.92
Ш	Total Revenue (I + II)	5,078.18	4,669.17	5,095.76	14,650.08	14,986.87	21,864.96
IV	Expenses:						
	Employee Benefit Expenses	4,102.77	3,548.94	3,676.16	11,058.63	10,663.88	14,673.47
	Finance Cost	8.00	11.52	45.79	42.77	135.49	160.12
	Depreciation and amortisation expense	24.55	21.55	30.74	72.74	91.69	124.11
	Other Expenses	713.85	855.11	1,222.59	2,706.61	3,784.10	6,211.85
	Total Expenses (IV)	4,849.18	4,437.12	4,975.27	13,880.74	14,675.16	21,169.54
٧	Profit/(Loss) Before Tax (III-IV)	229.00	232.05	120.49	769.33	311.71	695.42
VI	Tax Expense						
٧.	1. Current Tax	(85.52)	45.25	(21.50)			64.20
	2. Short/Excess Provision of Tax	(64.20)		(21:50)	(64.20)	_	(36.96)
	3. Deferred Tax	114.07	(6.69)	21.50	90.77	_	(49.62)
	Total Tax Expenses (VI)	(35.65)		-	26.57	-	(22.38)
VII	Profit/(Loss) for the period (V-VI)	264.65	193.49	120.49	742.76	311.71	717.80
А	 (i) Items that will not be reclassified to profit or loss Re-measurement gains/ (losses) on defined benefit plans tax effect thereon 		-	-			(2.19)
		-	-	-			
	(ii) Items that will be reclassified to profit or loss	-	-	-			
	Changes in foreign currency translation reserve	(7.18)	(30.92)	7.38	(36.42)	22.70	77.10
	tax effect thereon	-	-	-			
	Other Comprehensive Income for the year, net of tax	(7.18)	(30.92)	7.38	(36.42)	22.70	74.91
IX	Total comprehensive income for the year	257.47	162.56	127.87	706.34	334.41	792.71
Х	Net Profit attributable to:						
	Owners of the Holding Company Profit / (Loss) Non-Controlling Interest Profit /(Loss)	264.65	193.49	120.49	742.76	311.71	717.80
	,	264.65	193.49	120.49	742.76	311.71	717.80
XI	Other Comprehensive Income attributable to: Owners of the Holding Company Non-Controlling Interest	(7.18)	(30.92)	7.38	(36.42)	22.70	74.91 -
		(7.18)	(30.92)	7.38	(36.42)	22.70	74.91
XII	Total Comprehensive Income attributable to: Owners of the Holding Company Non-Controlling Interest Profit /(Loss)	257.47	162.56	127.87	706.34	334.41	792.71 -
		257.47	162.56	127.87	706.34	334.41	792.71
XIII	Earnings per Share Basic & Diluted Nominal Value per share of Rs.10 each	1.79	1.31	0.81	5.02	2.11	4.86

Notes


- In terms of Regulation 33 of the SEBI (Listing Obligation and Disclosure Requirements) Regulations 2015, as amended, the aforesaid statement of unaudited standalone financial results for quarter and nine months ended December 31, 2020, unaudited statement of assets and liabilities as at December 31, 2020 of the Company have been reviewed by the Audit Committee and approved by the Board of Directors at their respective meetings held on February 11, 2021. The aforesaid results for the quarter and nine month ended December 31, 2020 have been subjected to limited review by the statutory auditors of the Company.
- The financial results have been prepared in accordance with the recognition and measurement principles laid down in the applicable Indian Accounting Standards (IND-AS) prescribed under section 133 of the Companies Act, 2013, as amended, read with the relevant rules issued thereunder.
- During the period under the review the gratuity for the associated employees is not provided and to the extent the corresponding recovery from the clients is also not recorded. The same will be determined at the end of the financial year and will be provided as per the Actuarial Valuation Certificate.
- The Company has only one business segment i.e. "Technical Manpower Outsourcing".
- The figures of the previous periods have been regrouped/ reclassified, wherever necessary.
- The above consolidated financial results of the Company are available on the Company's website (www.aarviencon.com) and also on the website of NSE (www.nseindia.com), where the shares of the Company are listed.

For and on behalf of the Board of Directors

VIRENDRA
DALPATRAM
SANGHAVI
DIgitally signed by VIRENDRA DALPAT SANGHAVI
SANGHAVI
13:22:09 + 05'30'

Mr Virendra D. Sanghavi Mr Jaydev V. Sanghavi





CHARTERED ACCOUNTANTS

512-514, JOLLY BHAVAN NO. 1, 10, NEW MARINE LINES,

MUMBAI - 400 020.

TeleFax: 2209 2406 • 2209 2385

6749 2997 E-mail : ahs@ahsco.in

Independent Auditor's Limited Review Report on the Quarterly and Year to Date Unaudited Standalone Financial Results of the Company Pursuant to the Regulation 33 of the SEBI (Listing Obligations and Disclosure Requirements) Regulations, 2015, as amended.

Review Report to
The Board of Directors
Aarvi Encon Limited,
B1-603, Marathon Innova,
Marathon Nextgen Complex,
G. K. Marg, Lower Parel,
Mumbai – 400013,
India.

Dear Sirs,

Re: Limited Review Report of the Unaudited Financial Results for the quarter ended 31st December, 2020 and year to date from 1st April, 2020 to 31st December, 2020.

- 1. We have reviewed the accompanying Standalone Statement of Unaudited Financial Results of Aarvi Encon Limited ("the Company") for the quarter ended on 31st December, 2020 and year to date from 1st April, 2020 to 31st December, 2020 ("the Statement") attached herewith, being submitted by the Company pursuant to the requirement of Regulation 33 of SEBI (Listing Obligations and Disclosure Requirements), Regulations, 2015 (the "Regulation") as amended (the "Listing Regulations").
- 2. This Statement, which is the responsibility of the Company's Management and has been approved by the Board of Directors, has been prepared in accordance with the recognition and measurement principles laid down in the Indian Accounting Standard 34 "Interim Financial Reporting" (Ind AS 34), prescribed under Section 133 of the Companies Act, 2013 read with relevant rules issued thereunder and other accounting principles generally accepted in India. Our responsibility is to issue a report on these Financial Statements based on our review.
- 3. We conducted our review of the Statement in accordance with the Standard on Review Engagements (SRE) 2410, "Review of Interim Financial Information Performed by the Independent Auditor of the Entity", issued by the Institute of Chartered Accountants of India (ICAI). This Standard requires that we plan and perform the review to obtain moderate assurance about whether the financial statements are free of material misstatements. A review is limited primarily to inquiries of company personnel and analytical procedures applied to financial data and thus provides less assurance than an Audit. We have not performed an Audit and accordingly, we do not express an Audit Opinion.

4. Based on our review conducted as above, nothing has come to our attention that causes us to believe that the accompanying standalone statement of unaudited financial results prepared in the accordance with applicable Indian Accounting Standards specified under section 133 of the Companies Act, 2013 as amended, read with relevant rules issued thereunder and other recognised accounting practices and policies has not disclosed the information required to be disclosed in terms of the Regulation 33 of the SEBI (Listing Obligations and Disclosure Requirements) Regulations, 2015 including the manner in which it is to be disclosed, or that it contains any material misstatement.

FRN:100577W

Place : Mumbai.

Date: 11th February, 2021.

For Arvind H. Shah & Co.

Chartered Accountants

Firm Registration No.: 100577W M.No.100/31224

ARVIND

HAKAMCH Serial AND SHAH 343aec355728e0d637, CD=ARSVIRED HAKAMCHAND SHAH Date: 2021.02.11 14:01:27 +05'30'

PED ACCOU CA. Arvind H. Shah (Proprietor)

> Membership No.: 031224. UDIN: 21031224AAAACS8965

CIN: L29290MH1987PLC045499

Statement of unaudited Standalone Assets and Liabilities as on 31st December, 2020 (All amounts are Rupees in lakhs unless otherwise stated)

	Particulars	As at December 31, 2020 (Unaudited)	As at March 31, 2020 (Audited)
ASSETS			
(1) No	n-current assets		
(a)	Property, Plant and Equipment	1,008.93	1,053.69
(b)	Right of Use Asset	-	60.31
	Other Intangible Assets	2.44	3.44
	Intangible Asset Under Development	13.60	11.50
(e)	Financial Assets		
	(i) Investments	67.43	67.43
	(ii) Loans and Advances	71.01	56.49
(6)	(iii) Others	1,218.67	895.05
	Deferred Tax Asset, Net	4 402 26	2 405 50
(g)	Other non current assets	1,183.26	2,405.60
(2) (rout Accets	3,565.34	4,553.52
	rent Assets Inventories		
	Financial Assets		_
(6)	(i) Investments		_
	(ii) Trade Receivable	3,011.37	4,833.82
	(iii) Cash and cash equivalents	375.86	7.94
	(iv) Other Bank Balances	738.91	155.90
	(v) Loans and Advances	18.45	29.80
	(vi) Others	1,606.24	460.38
(c)	Other current assets	129.87	106.31
		5,880.71	5,594.14
	Total Assets	9,446.05	10,147.66
Equity	& LIABILITIES		
(a)	Equity Share capital	1,478.40	1,478.40
(b)	Other Equity	5,482.52	5,035.67
Liabilitie	20	6,960.92	6,514.07
	rent liabilities		
	Financial Liabilities		
	i maneiar Elabinties		
(a)	(i) Borrowings		1.11
(a)	(i) Borrowings (ii) Others	102.51	1.11 102.51
,	(i) Borrowings (ii) Others Provisions	102.51	1.11 102.51 2.47
(b)	(ii) Others Provisions	102.51 40.76	102.51
(b) (c)	(ii) Others		102.51 2.47
(b) (c)	(ii) Others Provisions Deferred Tax Liabilities (Net)		102.51 2.47 30.38 -
(b) (c) (d)	(ii) Others Provisions Deferred Tax Liabilities (Net)	40.76	102.51 2.47 30.38 -
(b) (c) (d)	(ii) Others Provisions Deferred Tax Liabilities (Net) Other Non-current liabilities	40.76	102.51 2.47
(b) (c) (d)	(ii) Others Provisions Deferred Tax Liabilities (Net) Other Non-current liabilities	40.76	102.51 2.47 30.38 - 136.47
(b) (c) (d)	(ii) Others Provisions Deferred Tax Liabilities (Net) Other Non-current liabilities liabilities Financial Liabilities	40.76 143.27 118.33	102.51 2.47 30.38 - 136.47 874.10 67.80
(b) (c) (d)	(ii) Others Provisions Deferred Tax Liabilities (Net) Other Non-current liabilities liabilities Financial Liabilities (i) Borrowings (ii) Lease Liability (iii) Trade payables	143.27 118.33 - 383.89	102.51 2.47 30.38 - 136.47 874.10 67.80 462.31
(b) (c) (d) Current (a)	(ii) Others Provisions Deferred Tax Liabilities (Net) Other Non-current liabilities liabilities Financial Liabilities (i) Borrowings (ii) Lease Liability (iii) Trade payables (iv) Others	143.27 118.33 - 383.89 1,466.02	102.51 2.47 30.38 - 136.47 874.10 67.80 462.31 1,369.31
(b) (c) (d) Current (a)	(ii) Others Provisions Deferred Tax Liabilities (Net) Other Non-current liabilities liabilities Financial Liabilities (i) Borrowings (ii) Lease Liability (iii) Trade payables (iv) Others Other current liabilities	40.76 143.27 118.33 - 383.89 1,466.02 363.11	102.51 2.47 30.38 - 136.47 874.10 67.80 462.31 1,369.31 712.77
(b) (c) (d) Current (a)	(ii) Others Provisions Deferred Tax Liabilities (Net) Other Non-current liabilities liabilities Financial Liabilities (i) Borrowings (ii) Lease Liability (iii) Trade payables (iv) Others Other current liabilities Provisions	143.27 118.33 - 383.89 1,466.02	102.51 2.47 30.38 - 136.47 874.10 67.80 462.31 1,369.31
(b) (c) (d) Current (a)	(ii) Others Provisions Deferred Tax Liabilities (Net) Other Non-current liabilities liabilities Financial Liabilities (i) Borrowings (ii) Lease Liability (iii) Trade payables (iv) Others Other current liabilities	40.76 143.27 118.33 - 383.89 1,466.02 363.11	102.51 2.47 30.38 - 136.47 874.10 67.80 462.31 1,369.31 712.77

For and on behalf of the Board of Directors

VIRENDRA
DALPATRAM
SANGHAVI

Digitally signed by
VIRENDRA DALPATRAM
SANGHAVI
Date: 2021.02.11 13:22:54
+05'30'

DIN: 00759176

JAYDEV VIRENDRA SANGHAVI

gitally signed by JAYDEV RENDRA SANGHAVI te: 2021.02.11 13:18:38 5'30'

Place : Mumbai Date : 11th February 2021 Mr Virendra D. Sanghavi
Managing Director

Mr Jaydev V. Sanghavi Executive Director & CFO DIN: 00759042

CIN: L29290MH1987PLC045499

Statement of unaudited Standalone Results for the Quarter and nine months ended 31st December, 2020 (All amounts are Rupees in lakhs unless otherwise stated)

	Particulars	Quarter Ended Dec 20 (Unaudited)	Quarter Ended Sep 20 (Unaudited)	Quarter Ended Dec 19 (Unaudited)	Nine Months ended Dec 20 (Unaudited)	Nine Months ended Dec 19 (Unaudited)	Year ended March 31, 2020 (Audited)
1	Revenue from Operations (Gross):	4,825.56	4,366.90	4,707.89	13,445.08	13,889.78	19,121.40
П	Other Income:	98.60	11.39	17.07	169.18	48.27	61.98
Ш	Total Revenue (I + II)	4,924.16	4,378.30	4,724.96	13,614.26	13,938.06	19,183.37
IV	Expenses:						
	Employee Benefit Expenses	4,058.39	3,505.34	3,620.96	10,913.34	10,457.61	14,382.63
	Finance Cost	8.00	11.52	45.79	42.77	135.49	160.11
	Depreciation and amortisation expense	24.43	21.43	30.54	72.35	91.09	122.33
	Other Expenses	633.00	650.00	970.73	1,964.33	3,094.95	4,162.20
	Total Expenses (IV)	4,723.82	4,188.28	4,668.01	12,992.79	13,779.13	18,827.28
٧	Profit/(Loss) Before Tax (III-IV)	200.34	190.02	56.95	621.47	158.92	356.10
VI	Tax Expense						
	1. Current Tax	(85.52)	45.25	-	-	-	64.20
	2. Short/Excess Provision of Tax	(64.20)	-	-	(64.20)	-	(37.01)
	3. Deferred Tax (Credit)/Charge	114.07	(6.69)	-	90.98	-	(49.71)
	Total Tax Expenses (VI)	(35.65)	38.56	-	26.79	-	(22.52)
VII	Profit/(Loss) for the period (V-VI)	235.99	151.45	56.95	594.68	158.92	378.62
	Other comprehensive income (i) Items that will not be reclassified to profit or loss		-	-			
	Re-measurement gains/ (losses) on defined benefit plans		-	-			(2.19)
	(ii) Income Tax relating to items that will not be reclassified to statement of profit and loss		_	_			
	Other Comprehensive Income for the year, net of tax	-	-	-	-	-	(2.19)
XIV	Total comprehensive income for the year	235.99	151.45	56.95	594.68	158.92	376.43
	Earnings per Share Basic & Diluted Nominal Value per share of Rs.10 each	1.60	1.02	0.39	4.02	1.07	2.56

- In terms of Regulation 33 of the SEBI (Listing Obligation and Disclosure Requirements) Regulations 2015, as amended, the aforesaid statement of unaudited standalone financial results for quarter and nine months ended December 31, 2020, unaudited statement of assets and liabilities as at December 31, 2020 of the Company have been reviewed by the Audit Committee and approved by the Board of Directors at their respective meetings held on February 11, 2021. The aforesaid results for the quarter and nine month ended December 31, 2020 have been subjected to limited review by the statutory auditors of the Company.
- The financial results have been prepared in accordance with the recognition and measurement principles laid down in the applicable Indian Accounting Standards (IND-AS) prescribed under section 133 of the Companies Act, 2013, as amended, read with the relevant rules issued thereunder.
- During the period under the review the gratuity for the associated employees is not provided and to the extent the corresponding recovery from the clients is also not recorded. The same will be determined at the end of the financial year and will be provided as per the Actuarial Valuation Certificate.
- The Company has only one business segment i.e. "Technical Manpower Outsourcing".
- The figures of the previous periods have been regrouped/ reclassified, wherever necessary.
- The above standalone financial results of the Company are available on the Company's website (www.aarviencon.com) and also on the website of NSE (www.nseindia.com), where the shares of the Company are listed.

For and on behalf of the Board of Directors

VIRENDRA
DALPATRAM
SANGHAVI
Date: 2021.02.11 13:22:34
405:30'

JAYDEV VIRENDRA SANGHAVI

Place : Mumbai

Date: 11th February 2021

Mr Virendra D. Sanghavi Mr Jaydev V. Sanghavi Managing Director DIN: 00759176

Executive Director & CFO DIN: 00759042